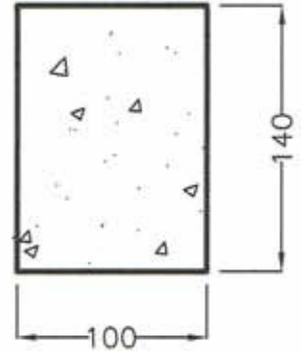
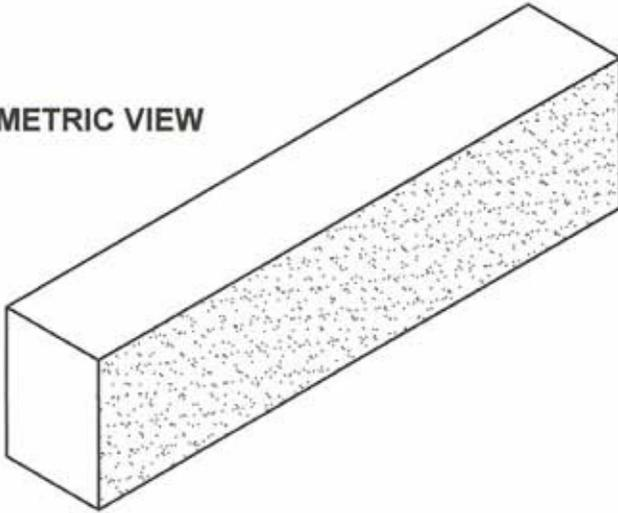



# Description: Plain Heads

Heads can be produced from standard moulds up to 1200mm in length.  
Other Bespoke lengths can be produced upon request.  
All sizes shown are in MM.

HEAD ISOMETRIC VIEW



HEAD PROFILE



HEAD ELEVATION



HEAD PLAN

Technical Sheet  
SBD/DH2



*Stone by Design*

*Supreme Manufacturers of High Quality Cast Stone*

Unit 12 Brierley Industrial Park, Brierley Park Close  
Sutton-in-Ashfield, Nottingham,  
NG17 3JZ  
01623 442 095  
Enquiries@stonebydesign.co.uk